Savings Banks Group & Sp Mortgage Bank

Investor presentation October 2017



Disclaimer

This presentation has been prepared solely for use at this presentation. By attending the meeting where this presentation is made, or by reading the presentation slides, you agree to be bound by the following limitations.

This presentation does not constitute or form part of and should not be construed as, an offer to sell or issue or the solicitation of an offer to buy or acquire securities of Sp Mortgage Bank Plc (the "Company"), in any jurisdiction or an inducement to enter into investment activity. No part of this presentation, nor the fact of its distribution, should form the basis of, or be relied on in connection with, any contract or commitment or investment decision whatsoever. If any such offer or invitation is made, it will be done so pursuant to separate and distinct documentation in the form of a prospectus, offering circular or other equivalent document (a "prospectus") and any decision to purchase or subscribe for any securities pursuant to such offer or invitation should be made solely on the basis of such prospectus and not these materials.

This presentation has been prepared solely for use in connection with the presentation of the Company. The information contained in this document is strictly confidential and is being provided to you solely for your information and cannot be distributed to any other person or published, in whole or in part, for any purpose. It may not be reproduced, redistributed, passed on or published, in whole or in part, to any other person for any purpose. Failure to comply with this and the following restrictions may constitute a violation of applicable securities laws. No representation, warranty or undertaking, express or implied, is made as to, and no reliance should be placed on, the fairness, accuracy, completeness or correctness of the information or the opinions contained herein. None of the Company or any of their respective affiliates, advisors or representatives shall have any liability whatsoever (in negligence or otherwise) for any loss howsoever arising from any use of this presentation or its contents or otherwise arising in connection with the presentation.

These materials are not intended for distribution to, or use by any person or entity in any jurisdiction or country where such distribution or use would be contrary to local law or regulation. In particular, these materials (a) are not intended for distribution and may not be distributed in the United States or to U.S. persons (as defined in Regulation S) under the United States Securities Act of 1933, as amended and (b) are for distribution in the United Kingdom only to (i) investment professionals falling within Article 19(5) of the Financial Services and Markets Act 2000 (Financial Promotion) Order 2005 (the "Order") or (ii) persons falling within Article 49(2)(a) to (d) ("high net worth companies, unincorporated associations etc") of the Order."

Investors may get back less than they invested. The Company gives no assurance that any favourable scenarios described are likely to happen, that it is possible to trade on the terms described herein or that any potential returns illustrated can be achieved.

This document offers no investment, financial, legal, tax or any other type of advice to, and the Company has no fiduciary duties towards, any recipients and therefore any such determination should involve, inter alia, an assessment of the legal, tax, accounting, regulatory, financial, credit and other related aspects of the securities or such transaction. The Company makes no representation nor gives any warranty as to the results to be obtained from any investment, strategy or transaction, nor as to whether any strategy, security or transaction discussed herein may be suitable for recipients' financial needs, circumstances or requirements. Recipients must make their own assessment of such strategies, securities and/or potential transactions detailed herein, using such professional advisors as they may require. No liability is accepted for any direct or consequential losses arising from any action taken in connection with or reliance on the information contained in this document even where advised of the possibility of such losses.



Agenda

I	Introduction to the Savings Banks Group
Ш	Operating environment
Ш	Group structure and the Amalgamation
IV	Strategy and operations
V	Key financials
VI	Funding overview
VII	Sp Mortgage Bank





Introduction to the Savings Banks Group



Summary of the Savings Banks Group

The Savings Banks Group	 The Savings Banks Group is the oldest banking group in Finland consisting of 23 Savings Banks as well as entities providing products and services to the Savings Banks The Group has close to 500,000 customers and about 150 branch offices across Finland The main focus is on retail customers which comprise 74.5% of lending and is predominantly in form of mortgages. Other target groups include SMEs (18% of lending) and agricultural customers (7.5% of lending) The Group has close to a 5% market share in household lending and close to a 6% market share in household deposits. The market shares have been growing steadily over the past years At the end of 30 June 2017, the Savings Banks Group had 1,399 employees
The Amalgamation of Savings Banks	 The 23 Savings Banks, Central Banks of Savings Banks Finland (CBSBF), Sp Mortgage Bank (SPMB) and their central institution Union Co-op together with certain other product and service companies form the Amalgamation of Savings Banks (as laid down in the Amalgamations Act) Under the Amalgamations Act, the Savings Banks, CBSBF, Sp Mortgage Bank and the Union Co-op are jointly liable for each others' debts and commitments
Solid financial position	 Total assets were EUR 10.5bn at the end of 30 June 2017. The Group's earnings before taxes amounted to EUR 40.5m and return on equity was 3.4%. High quality loan book of EUR 7.4bn consists mainly of residential mortgages & low loan loss impairments of 0.20% (annualised) at the end of June 2017 Large and stable deposit base of EUR 6.2bn comprises the largest part of the Group's funding Strong capital position reflected by a CET1 ratio of 18.3% and a total capital ratio of 19.3% at the end of June 2017 Solid leverage ratio of 9.3% at the end of 30 June 2017 (Tier 1 Capital / Total Liabilities)
Funding & Ratings	 S&P Global Ratings has assigned 'A-/A-2' long- and short-term counterparty credit ratings to CBSBF, the entity responsible for senior unsecured financing. The outlook on the ratings is stable. As the central credit institution CBSBF's ratings reflect the wider Group's franchise and creditworthiness Sp Mortgage Bank is responsible for issuance of covered bonds within the Group and issued cover bonds are rated 'AAA' by S&P Global Ratings The 100% Finnish prime mortgage cover pool is well diversified, with a majority of the pool located in growth centers and their close proximity. The pool has no non-performing loans



The Savings Banks Group operates countrywide

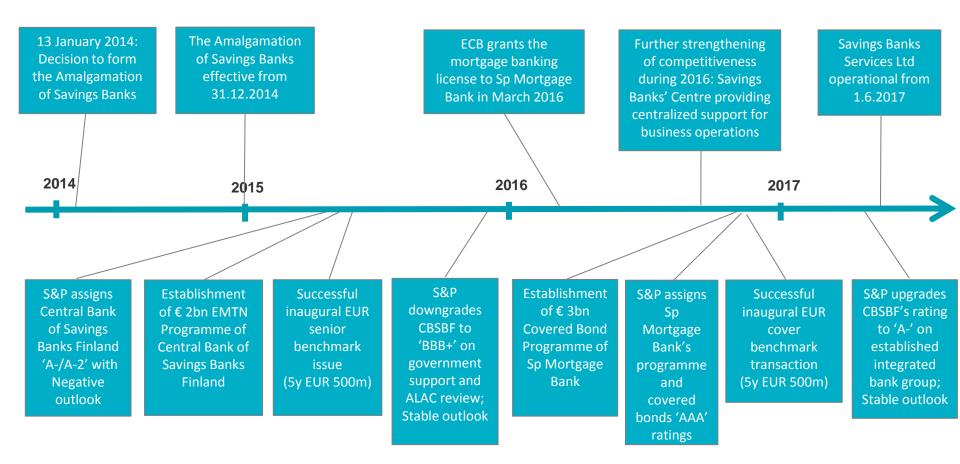
- A group of 23 financially solid Savings Banks as well as collectively owned product and service companies
- The Group operates across Finland and offers its customers a complete package of financial products and services
- 472,800 customers, with main focus on private customers (74.5% of lending), small and medium sized businesses (18%) and agricultural and forestry customers (7.5%)
- Established player in the Finnish market with EUR 10.5bn of total assets and a loan book of EUR 7.4bn
- Solid financial profile with a CET1 capital ratio of 18.3% and a leverage ratio of 9.3%
- Savings Banks' customers have access to:
 - About 150 branches 3rd largest branch network in Finland
 - An advanced online and mobile banking platform
- A part of the European Savings Banks network (ESBG)
 - Representing 887 savings banks in 21 countries







Recent developments to strengthen our competitiveness







Operating environment



Strong recovery in 2016-17 and gradual convergence to balanced growth path in 2018-19

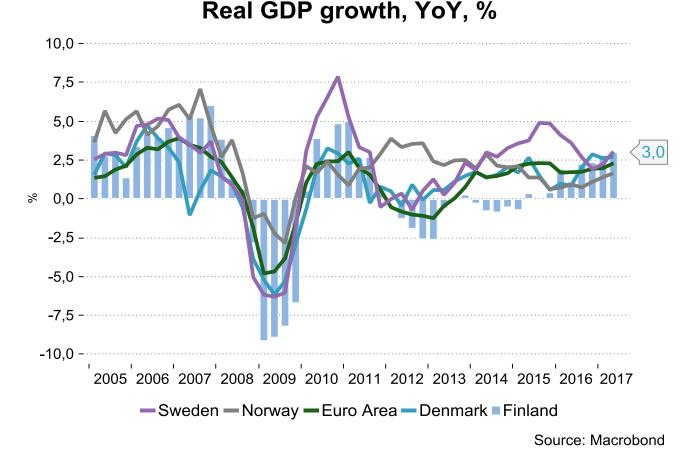
Finland		2016	2017f	2018f	2019f	
	2016		YoY, % change			
GDP	EUR 215.6bn	1.9	2.9	2.1	1.8	
Exports		1.3	4.7	3.7	4.1	
Imports		4.4	2.9	2.6	3.1	
Private Consumption		1.8	2.4	1.4	1.2	
Public Consumption		1.2	-0.3	0.8	0.4	
Gross Public Fixed Investment		3.9	1.0	2.1	0.9	
Gross Private Fixed Investment		7.9	5.5	4.0	4.1	
Government Gross Debt/GDP	Finland	63.1%	62.5%	61.9%	61.1%	
	Euro area	91.3%	90.3%	89.0%	n/a	
Central government deficit/GDP		-1.8%	-1.2%	-1.4%	-1.0%	
Unemployment rate		8.8%	8.6%	8.1%	7.8%	
Consumer price index YoY		0.4%	1.0%	1.5%	1.5%	
Current account balance/GDP		-1.1%	-1.3%	-1.4%	-1.4%	

Source: Statistics Finland, Economic forecast 09/2017 (Ministry of Finance) European Commission Economic Forecast Spring 2017

- Over the past 6 months significant upward revisions to GDP growth forecasts
- GDP set to grow about 3% in 2017 and remain close to 2% in 2018-19
- National gross debt level is stabilizing and remains low in the European comparison
- Current Finnish government agenda focuses on productivity growth, labor market reforms and reducing structural deficit



Finland no longer underperforming Annual GDP growth reached 3% level in Q2/2017

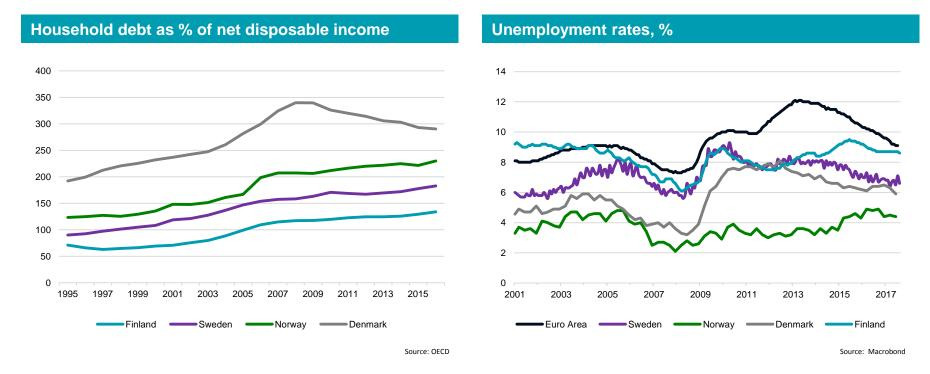


"In our view, economic recovery and further structural reforms will enhance Finland's growth and external performance and, in turn, public finances."

S&P Global Ratings' Rating Report for Finland, September 2017



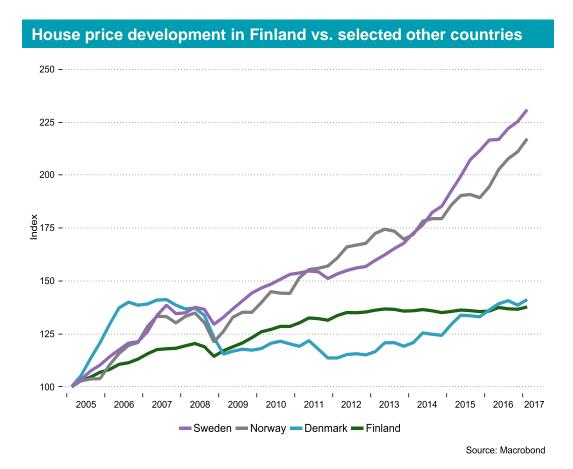
Household debt remains contained Unemployment below Euro area average



- Finnish household debt in relation to income remains low in Nordic comparison
- Unemployment rate in Finland remains higher than in the other Nordic countries but is below the Euro area average



Moderate house price development in Finland

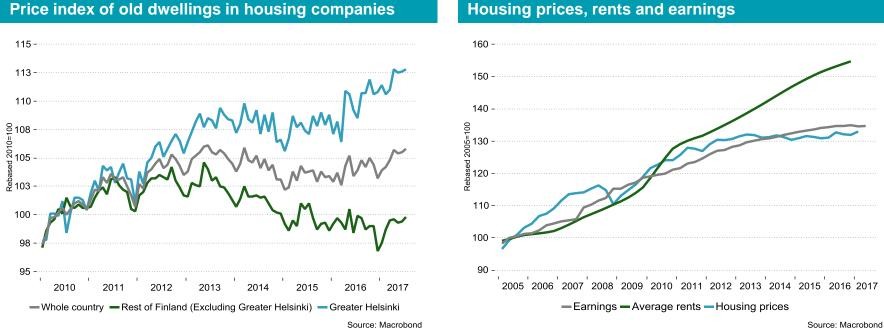


- House prices in Finland have remained stable over the past years, and have increased only modestly in comparison to Norway and Sweden over a 12-year period
- Low interest rate level is supportive of the housing market, as most of the mortgage loans carry a variable interest rate
- The outlook for 2017 and beyond looks slightly improving. Prices are expected to increase on average by 1% to 2%, however, with some geographical differences
- Housing market development is strongly linked to the employment situation, consumer confidence and functioning of the financial markets





Stable price development across the country



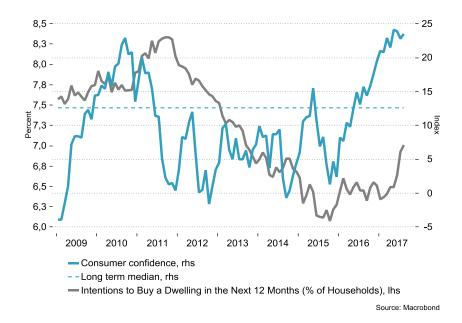
Housing prices, rents and earnings

- House price development has continued as relatively stable across the country. Differences between growth centers (especially Greater Helsinki area) and countryside are, however, significant
- Over the past years house prices have increased at a clearly slower pace than rental prices ۲
- Household earnings on the other hand have been growing somewhat faster than average house prices
- For 2018, the housing market is expected to develop in the same direction as during 2017

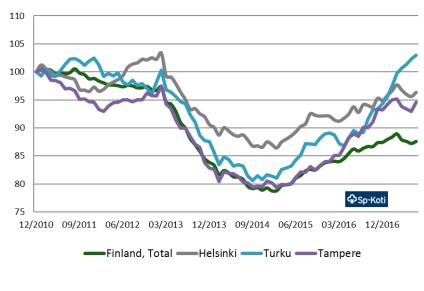


Confidence is a major driver in the housing market

Consumer confidence and intentions to buy a dwelling



Old dwellings, transaction volumes (12m ma)



Source: Sp-Koti, HSP

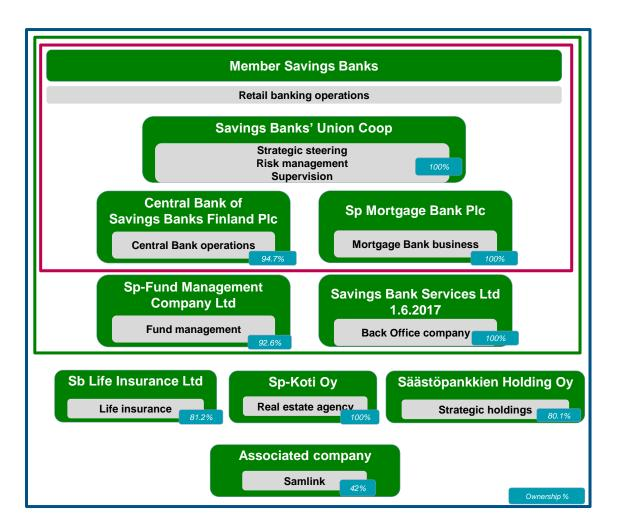
Consumer confidence = Finnish households' trust on their own economy. The higher the level, the stronger the households' confidence is on own their economy Source: Statistics Finland



Group structure and the Amalgamation



Structure of the Savings Banks Group



JOINT LIABILITY

The member credit institutions in the Amalgamation share joint liability for each others' debts and commitments

THE AMALGAMATION

Sp-Fund Management and Savings Bank Services Ltd are part of the Amalgamation but not part of the joint liability since they are not member credit institutions

THE SAVINGS BANK GROUP

The Group includes also product companies jointly owned by the Savings Banks as well as the associated company Samlink which do not belong to the Amalgamation but are consolidated to the Group



The Amalgamation of Savings Banks

- The Amalgamation of Savings Banks is an amalgamation defined in the Act on the Amalgamation of Deposit Banks ("Amalgamations Act", Laki talletuspankkien yhteenliittymästä 599/2010).
- Under the Amalgamation Act, the Union Coop as the central institution has the obligation to supervise the operations of the member credit institutions and issue instructions to them on risk management, good corporate governance and internal control to secure liquidity and capital adequacy, as well as instructions on compliance with uniform accounting policies in the preparation of the amalgamation's consolidated financial statements.
- The Union Coop may confirm general operating policies for the member credit institutions to be followed in their operations that are significant for the Amalgamation.
- The minimum capital requirement and liquidity of the companies within the Amalgamation of Savings Banks is controlled on a consolidated basis.



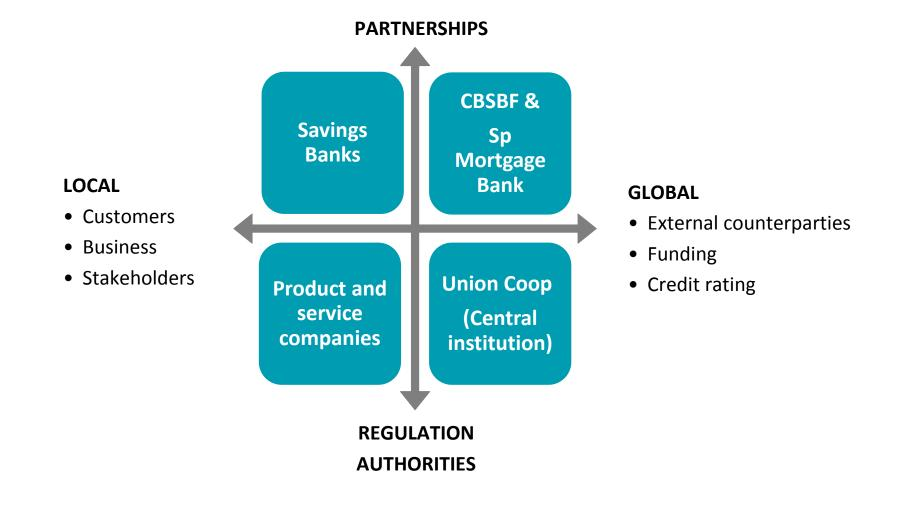


Investors' position is stronger in the Amalgamation Joint liability

- The Amalgamation improves investors' position because the liability for repayment of debt does not lie with an individual entity but within the central institution and the member credit institutions in accordance with the Amalgamations Act
- The Amalgamation is based on the principle that it is a stable and permanent structure. In practise, it acts like one operator without being a conglomerate
- Under the Amalgamations Act, the central institution and the member credit institutions are **jointly liable for each others' debts and commitments**:
 - The central institution is liable to pay, as a support measure, to any of its member credit institutions an amount that is necessary to prevent that member credit institution from being placed in liquidation
 - Each member credit institution shall be liable to pay to the central institution, in proportion to their last adopted balance sheets, the amount paid by the central institution
 - Furthermore, upon insolvency of the central institution, a member credit institution shall have unlimited refinancing liability for the central institution's debts
- In the Amalgamation of Savings Banks the joint liability currently comprises 23 Savings Banks, CBSBF, Sp Mortgage Bank and the Union Coop (the central institution)



The Amalgamation brings synergies Economies of scale enhances our growth strategy





Early intervention model

Prevents a bank from going in a wrong direction at an early stage

The Act on the Amalgamation of Deposit Banks

The bylaws of the Savings Banks' Union Coop

The Internal operational principles

(No legal requirement for these principles)

The Early Intervention model

- The Union Co-op oversees the Group's liabilities and reports to the regulator, Finnish FSA
- For decision making and prevention of any savings bank in the Group from going to a wrong direction, there is an additional internal framework and an early intervention model which have been agreed and adopted within the Group
- Sp Mortgage Bank fully benefits from the joint liability based on the Act on the Amalgamation of Deposit Banks. In addition, covered bond investors benefit from the ring-fencing of the assets in its Cover Pool

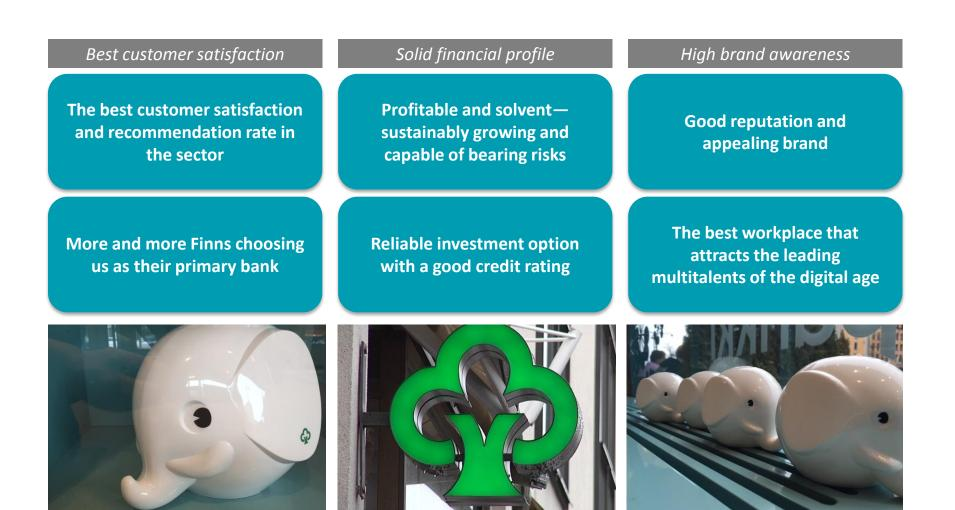




Strategy and operations



Our goals





We offer a complete service package

Savings and investments

Savings accounts and fixed term deposits

• Savings Banks

Funds and asset management

• Sp-Fund Management Company

Saving and life insurance

• Sp-Life Insurance Company

Book-entry securities

- Savings Banks
- SEB

Securities trade

- Account operator Central Bank of Savings Banks
- Broker S-Bank

Daily banking

Branch and online services

Savings Banks

Debit and credit cards

- Savings Banks
- Central Bank of Savings Banks

ATMs and cash services

 Several service providers

Clearing and settlement

 Central Bank of Savings Banks

Financing

Mortgage loans

• Sp Mortgage Bank

Balance sheet lending

• Savings Banks

Lifestyle protection insurance

• Sp-Life Insurance Company

Leasing ad hire purchase

 Siemens Financial Services

Trade Finance

Danske Bank

Insurance

Life insurance

• Sp-Life Insurance Company

Non-life insurance

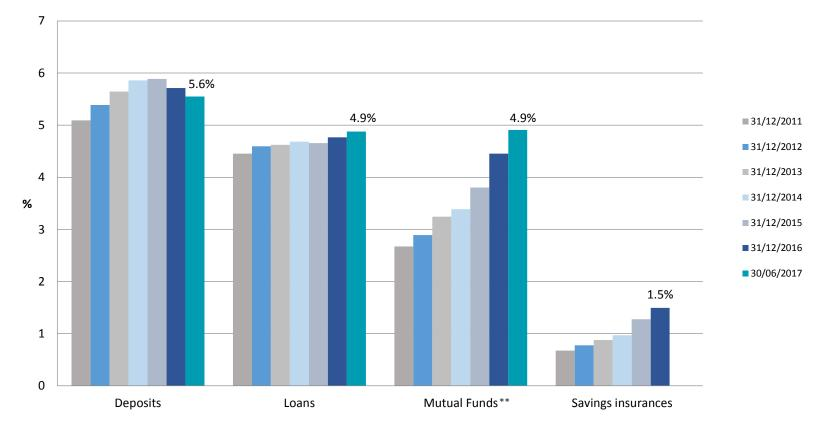
• Finnish P&C Insurance Company

Statutory pension insurance

ELO Pension
 Insurance Company



Consistent market share growth



Market share development of the Savings Banks Group in different segments*

Source: The Bank of Finland

* Market shares including households and non-profit organisations

**Market share for mutual funds is including funds which are registered in Finland and excluding funds which are in Savings Banks' own investments



Diversified client base and loan book across Finland





As of June 2017, including municipalities with more than 1,000 clients



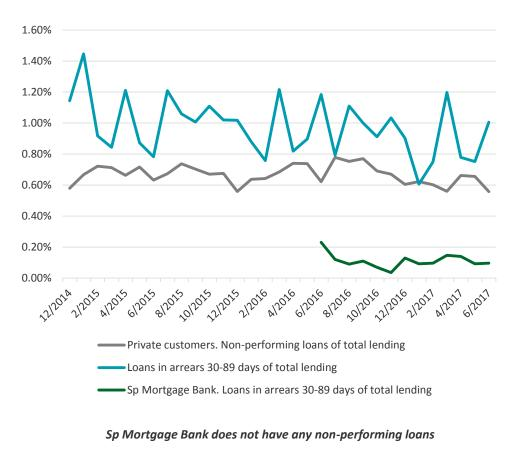
Loan portfolio with good credit quality

2% 3%

Loan exposure by collateral type (June 2017)

- Residential collateral (real estates, shares of residential housing)
- Other real estate collaterals, other shares is housing company or real estate company
- Deposits, securities and guarantees
- 6 Uncollateralized

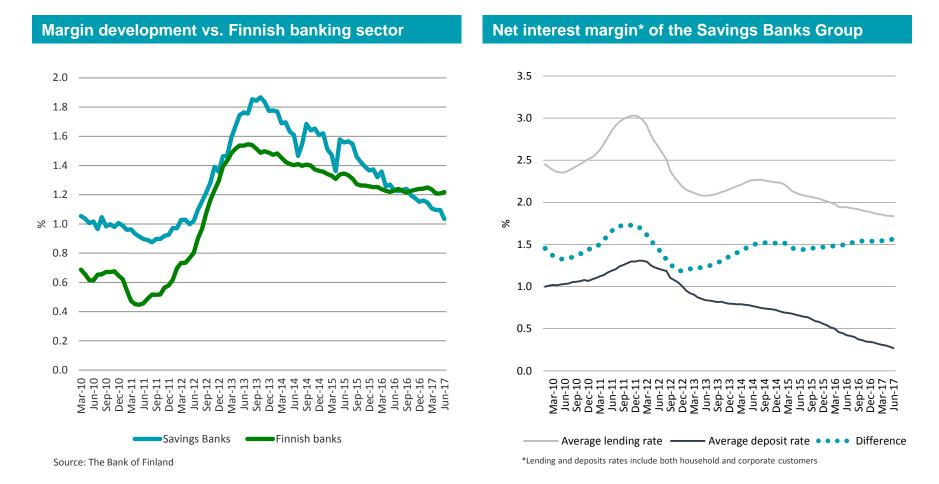
Private customers / non-performing loans and loans in arrears







Balancing between margins and growth



 In the challenging market conditions, the Savings Banks Group has been able to maintain competitive pricing and still continue to grow



Key financials



The Savings Banks Group's key figures

	30 June 2017	FY 2016	FY 2015	FY 2014
Profit before tax	EUR 40.5m	EUR 69.6m	EUR 69.7m	EUR 63.1m
Net interest income	EUR 69.1m	EUR 131.7m	EUR 125.0m	EUR 122.0m
Cost-to-income	61.4%	64.4%	63.4%	64.2%
Capital adequacy	Amalgamation: - Total capital 19.3% - CET1 18.3%	Amalgamation: - Total capital 19.5% - CET1 18.5%	Amalgamation: - Total capital 18.8% - CET1 17.8%	Amalgamation: - Total capital 18.6% - CET1 16.9%
Leverage ratio*	9.3%	9.1%	9.2%	9.0%
Loans and advances	EUR 7.4bn	EUR 7.0bn	EUR 6.4bn	EUR 5.9bn
Total assets	EUR 10.5bn	EUR 10.4bn	EUR 9.2bn	EUR 8.4bn
Personnel	1,399	1,270	1,230	1,161

*The leverage ratio has been calculated according to the known regulation, and it describes the ratio of the Amalgamation's Tier 1 capital to total liabilities.



Strong underlying business performance

Income statement	30 June 2017	30 June 2016	Change, %	FY 2016
EUR 1,000				
Net interest income	69,116	64,736		131,693
let fee and commission income	39,047	35,373		71,428
let trading income	1,031	371		-56
let investment income	19,410	9,832		17,809
let life Insurance income	6,393	5,128		11,810
Other operating revenue	1,232	10,059		12,692
otal operating revenue	136,229	125,499	8.5%	245,376
Operating expenses	-89,563	-82,270		-168,792
let impairment loss on financial assets	-7,240	-3,655		-8,411
Associate's share of profits	1,062	628		1,430
Profit before tax	40,488	40,201	0.7%	69,603
axes	-7,787	-7,890		-12,406
Profit	32,701	32,311	1.2%	57,197



Strong capital adequacy and capital base

- The capital position of the Amalgamation of Savings Banks was at a very strong level at the end of June 2017
- The capital base is predominantly consisting of common equity CET1 ratio was 18.3% and total capital ratio 19.3%
- Tier 2 capital base amounted to EUR 50.5 million and total capital base was EUR 969.5 million
- The current capital requirement for the Amalgamation is 11%
 - Statutory minimum capital adequacy requirement of 8%
 - Capital conservation buffer of 2.5% according to the Act on Credit Institutions
 - 0.5% Pillar 2 requirement set by FIN-FSA
- Capital adequacy will be kept at strong levels also going forward

Own funds (EUR million)	30.6.2017	31.12.2016	31.12.2015
Common Equity Tier 1 (CET1) before adjustments	945.7	915.7	849.8
Regulatory adjustments to CET1	-26.7	-27.8	-25.3
Common Equity Tier 1 (CET 1) capital	919.0	887.9	824.5
Additional Tier 1 (AT1) capital	0	0	0
Tier 1 capital (T1 = CET1 + AT1)	919.0	887.9	824.5
Tier 2 (T2) capital before regulatory adjustments	50.5	48.7	44.8
Tier 2 capital	50.5	48.7	49.7
Total capital (TC = T1 + T2)	969.5	936.6	874.3

Capital ratios	30.6.2017	31.12.2016	31.12.2015
Common Equity Tier 1 ratio, %	18.3 %	18.5 %	17.8 %
Tier 1 ratio, %	18.3 %	18.5 %	17.8 %
Total capital ratio, %	19.3 %	19.5 %	18.8 %



Capital requirement driven by credit risk

- The Amalgamation's credit risk and market risk for currency position are calculated using the standard model.
 Operational risk capital requirement is calculated with basic method
- Major part of the capital requirement comes from credit risk (89% at 30 June 2017)
- The Amalgamation has no trading activity for own or customers account. Member credit institutions may have a so-called small trading book as defined in article 94 of the CRR
- Capital requirement for market risk is based on the currency risk, calculated by combined positions from member banks

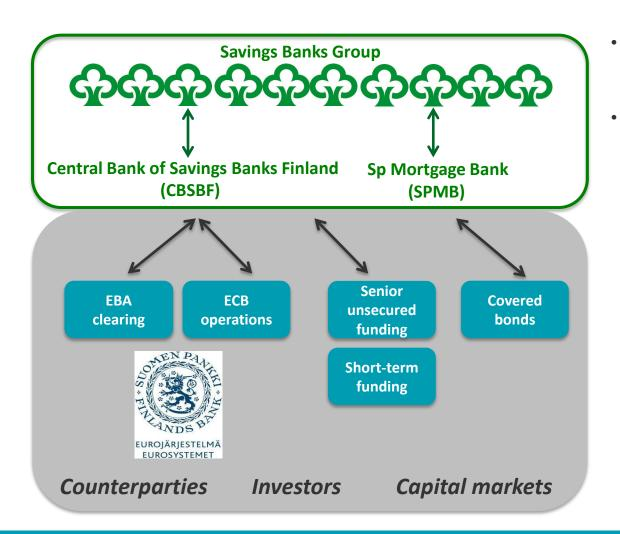
Capital base (EUR million)	30.6.2017	31.12.2016	31.12.2015	31.12.2014
Total capital base	969.5	936.6	874.3	814.3
Capital requirements for credit risk	358.2	340.0	327.8	304.9
Capital requirement for CVA	6.0	7.9	8.4	9.9
Capital requirement for market risk	3.0	2.8	3.8	3.8
Capital requirement for operational risk	33.7	33.7	31.5	31.0
Total capital requirement	401.0	384.4	371.5	349.5
Capital buffer (after 8% minimum capital requirement)	568.4	552.2	502.8	464.8



Funding overview



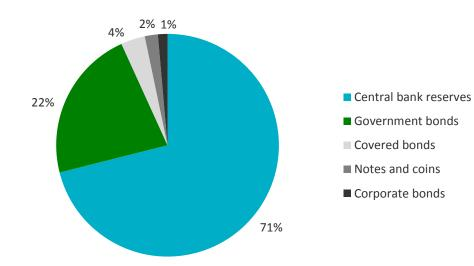
Funding vehicles of the Group



- Sp Mortgage Bank is the covered bond funding vehicle of the Group
- CBSBF is the Group's liquidity, clearing and optimising centre, offering a full-range of treasury services for the Group
 - responsible for the Savings Banks Group's liquidity and senior unsecured funding for growth
 - implements the Savings Banks Group's liquidity strategy
 - operates in the money and capital markets
 - is the lender of last resort in the Group

Liquidity reserve portfolio of the Savings Banks Group

Composition of liquid assets after haircuts, 30 June 2017



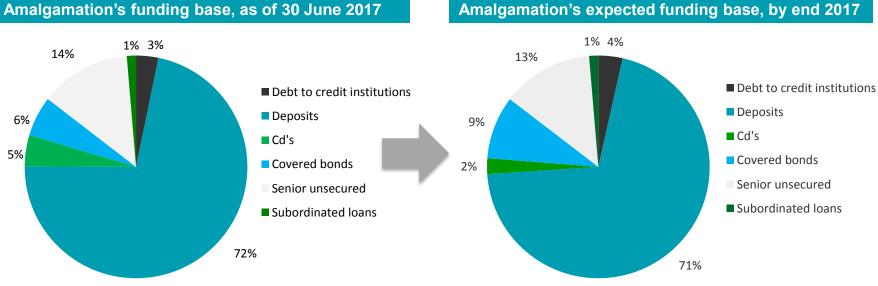
 CBSBF is responsible for liquidity management of the Group including management of the total LCR on behalf of the Savings Banks and the Amalgamation

Amalgamation's LCR components

- Liquid assets: EUR 882 million
- Net outflows: EUR 604 million
- LCR: 146%



Balanced and diversified funding base



Amalgamation's expected funding base, by end 2017

- In 2016, the Group's funding from the capital markets increased by EUR 1 billion, divided 50/50 ۰ between the inaugural covered bond and senior unsecured issuance
- During 2017, capital market funding is mainly based on covered bond issuance ٠



Sp Mortgage Bank



Sp Mortgage Bank in brief

- Sp Mortgage Bank Plc is the covered bond funding vehicle of Savings Banks Group
- Licensed by the European Central Bank to issue covered bonds according to the Finnish covered bond legislation (Covered Bond Act (688/2010) or CBA)
- Sp Mortgage Bank's sole purpose is to raise funding for Savings Banks Group by issuing covered bonds with mortgage collateral
- Sp Mortgage Bank is 100% owned by the Savings Banks in the Group
- The covered bonds issued are rated AAA by S&P and are ECB eligible.
- In addition to the joint liability, investors in the covered bond will benefit from the ring-fenced structure of the cover pool. Sp Mortgage Bank benefits fully from the joint liability based on the Act on the Amalgamation of Deposit Banks



COVERED BOND

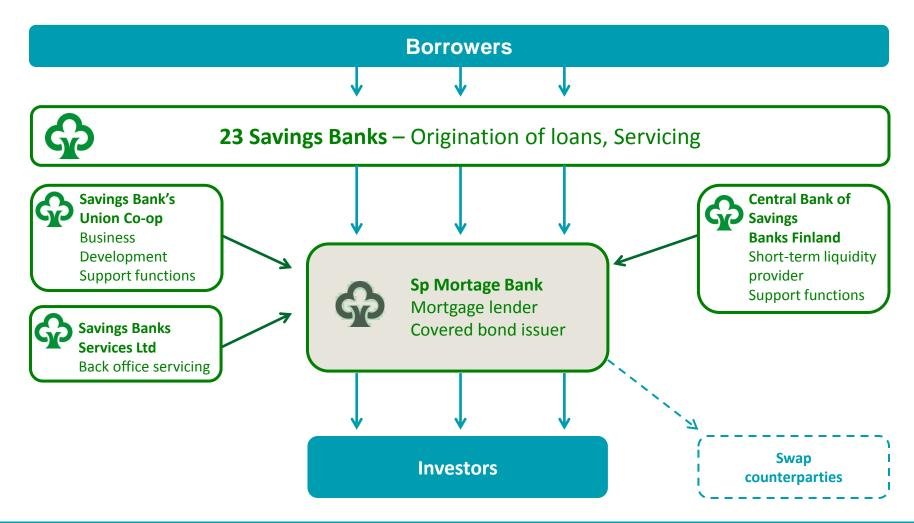
Sp Mortgage Bank's covered bond programme complies with European Covered Bond Council's (ECBC) Covered Bond Label

Read more about ECBC Covered Bond Label at www.coveredbondlabel.com





Sp Mortgage Bank - Operating model and roles







Cover pool characteristics as of 30 September 2017

Pool size	EUR 1,266.9 million
Collateral	100% Finnish prime mortgages
Geographical distribution	Throughout Finland, a majority in growth centers and their close proximity
Average loan size	EUR 90,700
Number of loans	13,971
Average LTV (indexed/unindexed)	57.8% / 58.6%
Average seasoning	32.8 months
Non-performing loans / loans in arrears	0 bp / 7 bps
Interest base	99.0% variable, 1.0% fixed
Over-collateralisation	26.7% (assuming a new issuance of EUR 500m)





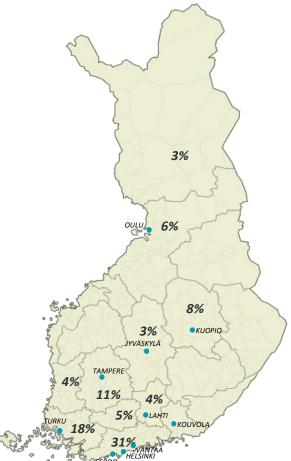
Geographically well diversified cover pool

- The cover pool is well diversified throughout Finland with a majority in close proximity to key growth centers.
- Housing price development through the country has been stable

Regional distribution of cover pool

Region	Major City	Region's Population(1)	Mortgages, EUR mn	Share of the pool
Uusimaa	Helsinki	1,620,261	395	31 %
Varsinais-Suomi	Turku	474,323	230	18 %
Pirkanmaa	Tampere	506,114	141	11 %
Pohjois-Savo	Kuopio	248,129	95	8 %
Pohjois-Pohjanmaa	Oulu	410,054	75	6 %
Kanta-Häme	Hämeenlinna	174,710	64	5 %
Päijät-Häme	Lahti	201,615	54	4 %
Satakunta	Pori	222,957	44	4 %
Lappi	Rovaniemi	180,858	41	3 %
Keski-Suomi	Jyväskylä	275,780	40	3 %
Rest of Finland	-	1,172,507	88	7 %
	TOTAL	5,487,308	1,267	100 %

Regional distribution of cover pool and Finland's 10 largest cities(2)

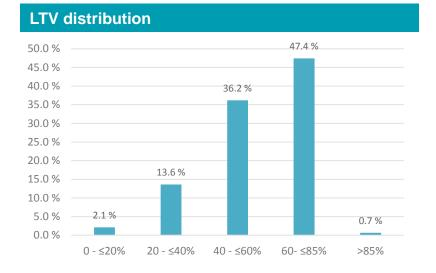


Sources: (1) Statistics Finland: Finnish Regional Population 31.12.2015

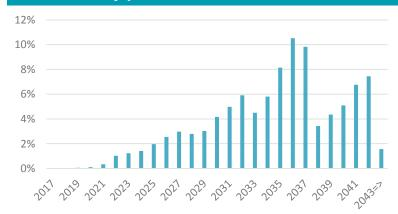
(2) The Association of Finnish Local and Regional Authorities: City population 1.1.2016



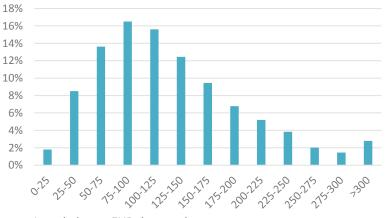
Breakdown of cover pool



Loan maturity profile



Loan distribution by size



Loan balance, EUR thousand

Loan balance by origination year





Underwriting criteria

Sp Mortgage Bank's credit policy	 Is aligned with the overall credit policy of the Savings Banks Group Complies with the requirements of the CBA 	
Customer identification	 Customers must be identified and verified, also regarding age and legal capacity Customers' background and financial position must be determined, including both external (credit bureau) and internal payment defaults 	
Customer scoring	A customer is application scored every time when applying for a new mortgage	
Income verification	 Customers' income is always verified For current customers income and source of the income can be checked on bank account details in the bank For new customers income is checked by using pay slips and/or taxation information 	
Assessment of the customer's repayment ability	 A customer must have sufficient repayment abilities for the repayment of the loan When calculating customer's available income for interest and loan management costs exposures to Amalgamation and other parties are taken into account Stress test with a 6% fixed interest rate level and 25 years maximum repayment period 	
Follow-up	 Existing loan stock is scored on a monthly basis with a scoring model taking into account changes in customers' payment behaviour 	





Collaterals, Ioan decision, servicing and collection

Collaterals

- All collaterals are located in Finland
- Only residential purposes (real estates or shares in housing companies)
- Only prior ranking pledges
- Must be valued by a valuer independent of the credit decision process
 - Either valuation maximum of one year old
 - Both contract of sale and valuation certicate
 - Genuine (not between related parties) recent contract of sale
 - Or external qualified valuer
- Revaluation quarterly based on the housing index data provided by Statistics Finland

Loan decision

- Preparation of a loan decision and actual loan decision must always be done by two separate persons
- Loan-to-Value ratio is max 70% or with a State Guarantee up to 85%

Servicing and collection

The originating Savings Banks are responsible for:

- Servicing the Mortgage Loans together with the Back Office company
- Collection / foreclosure processes as any nonperforming Mortgage Loan is transferred back to the originating Savings Bank





Contemplated transaction and indicative terms

lssuer	Sp Mortgage Bank Plc <spmtbk corp=""></spmtbk>
Туре	Covered bond
Expected Issue Rating	AAA (S&P)
Maturity	Intermediate
Size	EUR 500 million (no-grow)
Coupon	Fixed
Documentation	The Issuer's Covered Bond Programme updated on 28 September 2017
Law	English Law
Listing	Irish Stock Exchange
Denominations	EUR 100,000 + 1,000
Redemption	Bullet
Lead Managers	BNP Paribas, LBBW, Nordea

- Sp Mortgage Bank is contemplating an issuance of a EUR Benchmark covered bond transaction with an intermediate tenor
- The transaction is expected to be ECB eligible and the ECBC Covered Bond Label compliant
- The company is meeting fixed income investors across Europe during the week starting 9 October and a transaction may follow, subject to market conditions
- BNP Paribas, LBBW and Nordea have been mandated as lead managers



Contact details

Kirsi Autiosalo CEO, Central Bank of Savings Banks Finland Head of Group Funding Member of Board, Sp Mortgage Bank Email: <u>kirsi.autiosalo@saastopankki.fi</u> Tel. +358 50 420 0867

Kai Brander Head of Treasury, Central Bank of Savings Banks Finland Email: <u>kai.brander@saastopankki.fi</u> Tel. +358 50 384 8220

✤Sp Mortgage Bank Plc

Teollisuuskatu 33 00510 Helsinki Finland

Read more at www.saastopankki.fi/debtinvestors



Appendix



Central Bank of Savings Banks Finland rated 'A- / A-2'

S&P Global

A- / A-2 stable outlook

S&P Global Ratings Research Update dated April 28, 2017:

"We now consider that the Savings Bank Group of Finland, with Sp Central Bank as the group's central credit institution, is operating as a cohesive banking group, demonstrated by a common strategy, unified risk culture, and guidelines. Furthermore in line with its plans, the group has now established access to both secured and unsecured funding, which allows it to resume growth of its lending business after sluggish development due to funding constraints in 2013-2015. We now assess Savings Bank Group's business risk position as moderate, in line with other regional peers operating in the Nordics."

"The group has started to benefit from its legal and operating setup in place since December 2014, seen in a 10% recorded loan growth in 2016 and stable operating profitability. Organic growth made up about half of the loan growth, mainly driven by retail mortgage lending. The other half resulted from the transfer of the remaining loan assets from Aktia Bank, with whom the group cooperated in covered bond issuance. We expect the transfer of remaining loan assets to be completed by May 2017. "

"At the same time, the group has increased its cross-selling activities--especially in life insurance and asset management products—which we expect to lead to an increase in broad-based customers and a more diversified operating revenue base. We expect initiatives to combine the specialized product companies in the heart of the group to further improve the unified product offering. Similarly, the creation of a groupwide joint back office by merging existing back office companies will gradually improve operating efficiency. We expect the improving franchise to boost organic growth and profitability in 2017-2018."

"In addition to the above, the group credit profile (GCP) reflects our 'a-' anchor for Finnish banks, and the group's very strong capital and earnings, mainly due to our expectation of an increase in our risk-adjusted capital (RAC) ratio to about 17.5%-18.0% in the next 12-24 months. It equally reflects the group's moderate risk position, due to concentration risks in its loan book, partly mitigated by a high level of collateralization; its average funding and adequate liquidity, owing to sound funding metrics; its sound funding profile, dominated by customer deposits; and its comfortable liquidity position. We assess the unsupported GCP at 'a-'."





Act on Mortgage Credit Bank Operations 1/2

- Act on Mortgage Credit Bank Operations (CBA, statute 688/2010)
- Segregation of assets in the bond register (issued covered bonds, collateral, relevant derivative contracts)
- Covered bonds are issued either by specialized mortgage credit bank or any licensed credit institution authorized by FIN-FSA to engage mortgage credit bank business
- Cover pool can consist of mortgage collateral (both residential and commercial) and public sector loans. LTV for residential mortgage assets 70% and 60% for commercial mortgages.
- Matching collateral requirements
 - Total value of the cover pool must exceed the outstanding amount of issued covered bonds
 - Over-collateralization requirement set as net present value of the cover pool has to exceed that of the covered bonds by 2%.
- Liquidity requirements
 - Average maturity of issued covered bonds must not exceed the average maturity of the mortgage loans in the cover pool
 - For any 12 month period the accrued interest of the cover pool assets must exceed the total amount payable for covered bonds and derivative transactions
- Swap counterparties to covered bond programs rank equally with bondholders if the issuer becomes insolvent. This improves the chances of attracting third-party counterparties to provide hedging for the programs, even after the issuer defaults.
- Streamlined set-up if the covered bond issuer becomes insolvent. Effective ring fencing of the assets will allow the dedicated administrator to take charge of the cover pool to repay covered bonds when they fall due





Act on Mortgage Credit Bank Operations 2/2

- Bankruptcy remoteness and preferential claim
 - Covered bond shall be paid until its maturity in accordance with the terms and conditions of the covered bond from the funds accruing on the cover pool assets of the covered bond before other claims
 - Holders of covered bonds together with counterparties of registered derivatives and bankruptcy liquidity loans in bankruptcy would rank pari passu and in respect of each Mortgage Loan included in the cover pool for a covered bond, the priority of payment right in accordance with Section 25 of the CBA is limited to a maximum amount which corresponds to 70% in respect of Housing Loans and to 60% in respect of Commercial Property Loans of the current value of shares or real estate which stand as collateral
- Post-bankruptcy procedures
 - When the issuer has entered into liquidation or bankruptcy proceedings, the FIN-FSA shall, without delay, appoint a supervisor in accordance with Section 29 of the Finnish Act on the Financial Supervisory Authority to protect the interests of creditors of covered bonds and creditor entities comparable to such and to enforce their right to be heard
 - In bankruptcy proceedings the courts will by operation of law appoint a bankruptcy administrator to administer the bankruptcy estate. The cover pool will be run by the bankruptcy administrator, but the supervisor will supervise the bankruptcy administrator, acting in the interest of the holders of the covered bonds.
 - To the extent that claims of the Covered Bondholders in respect of the Covered Bonds are not met out of the Cover Pool, the residual claims of the Covered Bondholders will rank pari passu with the unsecured and unsubordinated obligations of the Issuer.



Thank you!

www.saastopankki.fi

